Path to IceCube-Gen2

Chiba September, 2019

Albrecht Karle

On-Ice Activities in the next few years


Icecube Upgrade (separate talk)

IceCube Maintenance and Operations

—> IceTop maintenance: scintillator upgrade

Science:

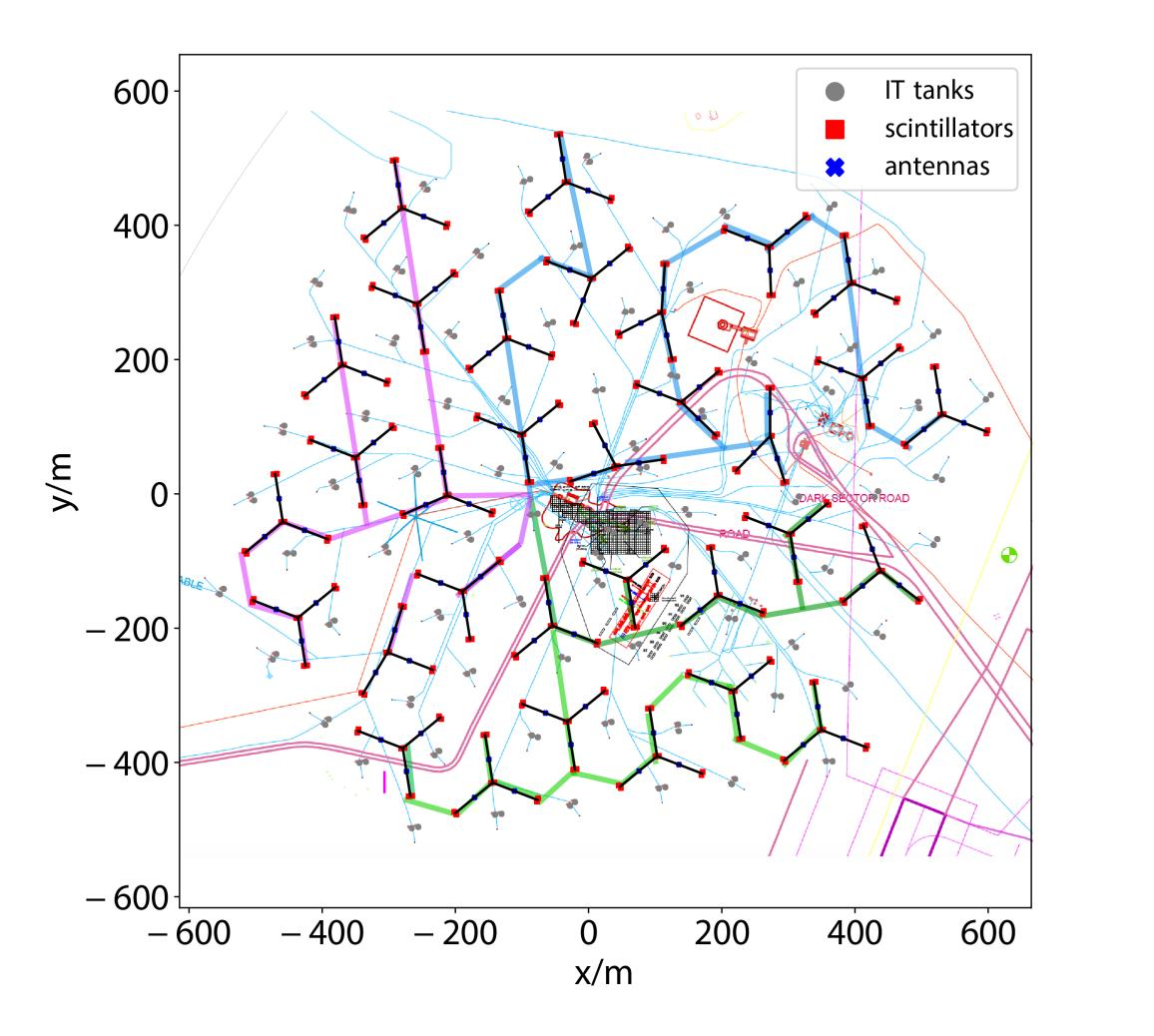
- Enhance neutrino science (by improving understanding backgrounds)
- Cosmic ray science
- Galactic sources of gamma rays

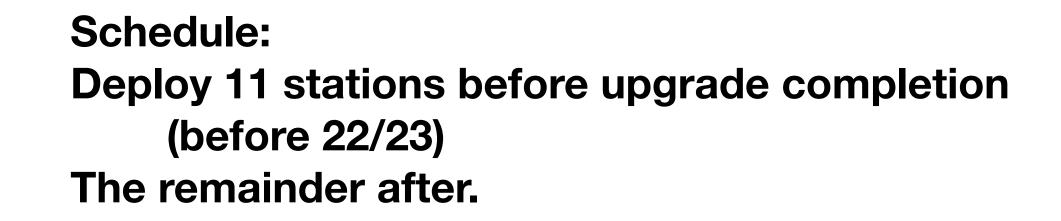




Scintillators stations for IceTop

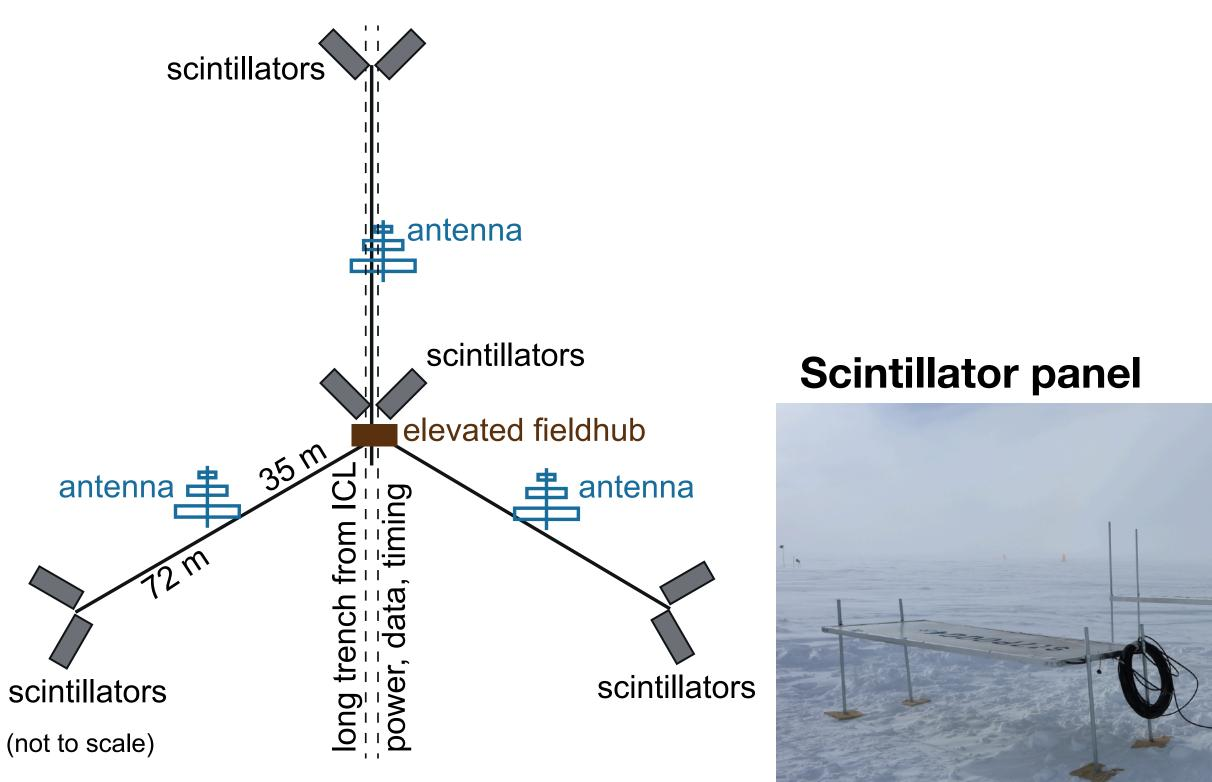
32 stations





Fits inside the nominal M&O on-ice footprint. Subject to supportability review at NSF. **Document will be submitted.**

Station

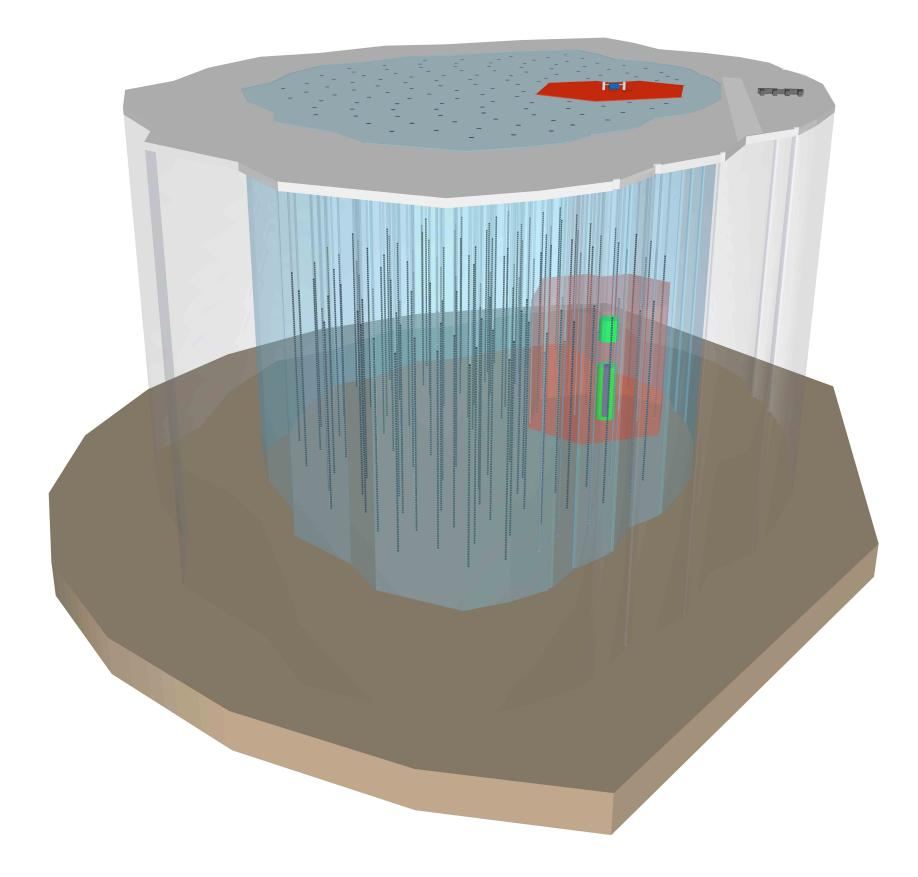




Multi-component observatory:

 IceCube-Gen2 High-Energy Array (associated cosmic ray array at surface) •Sub-surface o(500km^2) radio array (not shown)

> Artist conception Here: 120 strings at 300 m spacing



IceCube-Gen2 white papers

- Three 10-pagers for decadal survey (submitted in March and July)
 - 2 x Science •
 - 1 x Instrument ۲

https://arxiv.org/abs/1907.12526


The IceCube-Gen2 Collaboration

Neutrino astronomy with the next-generation IceCube Neutrino Observatory 🟅

Abstract

The past decade has seen the rapid emergence of cosmic neutrinos as a new messenger to explore the most extreme environments of the universe. The liscovery measurement of cosmic neutrinos, announced by IceCube in 2013, has opened a new window on strophysics that holds the potential to answer ntal questions associated with the high-energy iniverse, including: what are the sources in the PeV sky and how do they drive particle acceleration; where are cosmic rays of extreme energies produced, and on which paths do they propagate through the universe; are there atures of new physics at TeV-PeV energies and bove? The planned advancements in neutrino telescop arrays in the next decade, in conjunction with continued progress in broad multimessenger astrophysics, promise to see the cosmic neutrino field move from the discovery the neutrino sky. The planned detector upgrades to the IceCube Neutrino Observatory, culminating in IceCube-Gen2 — an envisaged \$400M facility with anticipated operation in the next decade described in this white paper — are the cornerstone that will drive the evolution of neutrino astrophysics measurements.

Thematic Area: Multi-Messenger Astronomy and Astrophysics 🌗 Markus Ackermann, Deutsches Elektronen-Synchrotron (DESY) Zeuthen 🤝 Markus Ahlers*, Niels Bohr Institute, University of Copenhagen Luis Anchordoqui, City University of New York Mauricio Bustamante, Niels Bohr Institute, University of Copenhager Amy Connolly, The Ohio State University Cosmin Deaconu, University of Chicage Darren Grant, Michigan State University Peter Gorham. University of Hawaii, Manoo Francis Halzen, University of Wisconsin, Madison Albrecht Karle[†], University of Wisconsin, Madison Kumiko Kotera, Institut d'Astrophysique de Paris Marek Kowalski, Deutsches Elektronen-Synchrotron (DESY) Zeuthen Miguel A. Mostafa, Pennsylvania State University Kohta Murase[‡], Pennsylvania State University Anna Nelles⁵, Deutsches Elektronen-Synchrotron (DESY) Zeuthen Angela Olinto, University of Chicago Andres Romero-Wolf¹, Jet Propulsion Laboratory, California Institute of Tec Abigail Vieregg^{II}, University of Chicago Stephanie Wissel, California Polytechnic State University "markus.ahlers@mbi.ku.dk, +45 35 32 80 89 "albrecht.karle@icecube.wisc.edu, +1 608 890 0542 "murase@psu.edu, +1 814 863 9594 nna.nelles@desy.de. +49 33762 77389 Wolf@jpl.nasa.gov. +1 818 354 0058 March 2019 chicago.edu, +1 773 834 298



https://arxiv.org/abs/1903.04334

Astro2020 Science White Paper

Astrophysics Uniquely Enabled by Observations of High-Energy **Cosmic Neutrinos**

https://arxiv.org/abs/1903.04333

Astro2020 Science White Paper

Fundamental Physics with High-Energy Cosmic Neutrinos

Thematic Area: Cosmology and Fundamental Physics

Markus Ackermann, Deutsches Elektronen-Synchrotron (DESY) Zeuthen 🧏 Markus Ahlers, Niels Bohr Institute, University of Copenhager Luis Anchordoqui^{*}, City University of New York Mauricio Bustamante⁺, Niels Bohr Institute, University of Copenho Amy Connolly, The Ohio State University Cosmin Deaconu, University of Chicago Darren Grant[‡], Michigan State University Peter Gorham, University of Hawaii, Manoo Francis Halzen, University of Wisconsin, Madison Albrecht Karle, University of Wisconsin, Madison Cumiko Kotera. Institut d'Astrophysique de Paris Marek Kowalski, Deutsches Elektronen-Synchrotron (DESY) Zeuthen Miguel A. Mostafa, Pennsylvania State University Kohta Murase, Pennsylvania State University Anna Nelles, Deutsches Elektronen-Synchrotron (DESY) Zeuther Angela Olinto, University of Chicago Andres Romero-Wolf¹, Jet Propulsion Laboratory, California Institute of Techn<mark>olo</mark>gy Abigail Vieregg¹, University of Chicago tephanie Wissel^I, California Polytechnic State University

"luis.anchordoqui@gmail.com, +1 617 953 5066 mbustamante@nbi.ku.dk, +45 22 23 05 66 drg@msu.edu, +1 517 884 5567 drew.Romero-Wolf@ipl.nasa.gov, +1 818 354 0058 eregg@kicp.uchicago.edu, +1 773 834 2988

A more extensive white paper for the **community** (in preparation of possible invitation by NSF to submit a proposal for an MREFC)

IceCube-Gen2: The Window to the Extreme Universe

March 2019

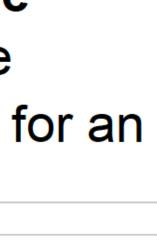
The IceCube-Gen2 Collaboration

Contents

1 Introduction

2 IceCube and the discovery of high energy cosmic neutrinos

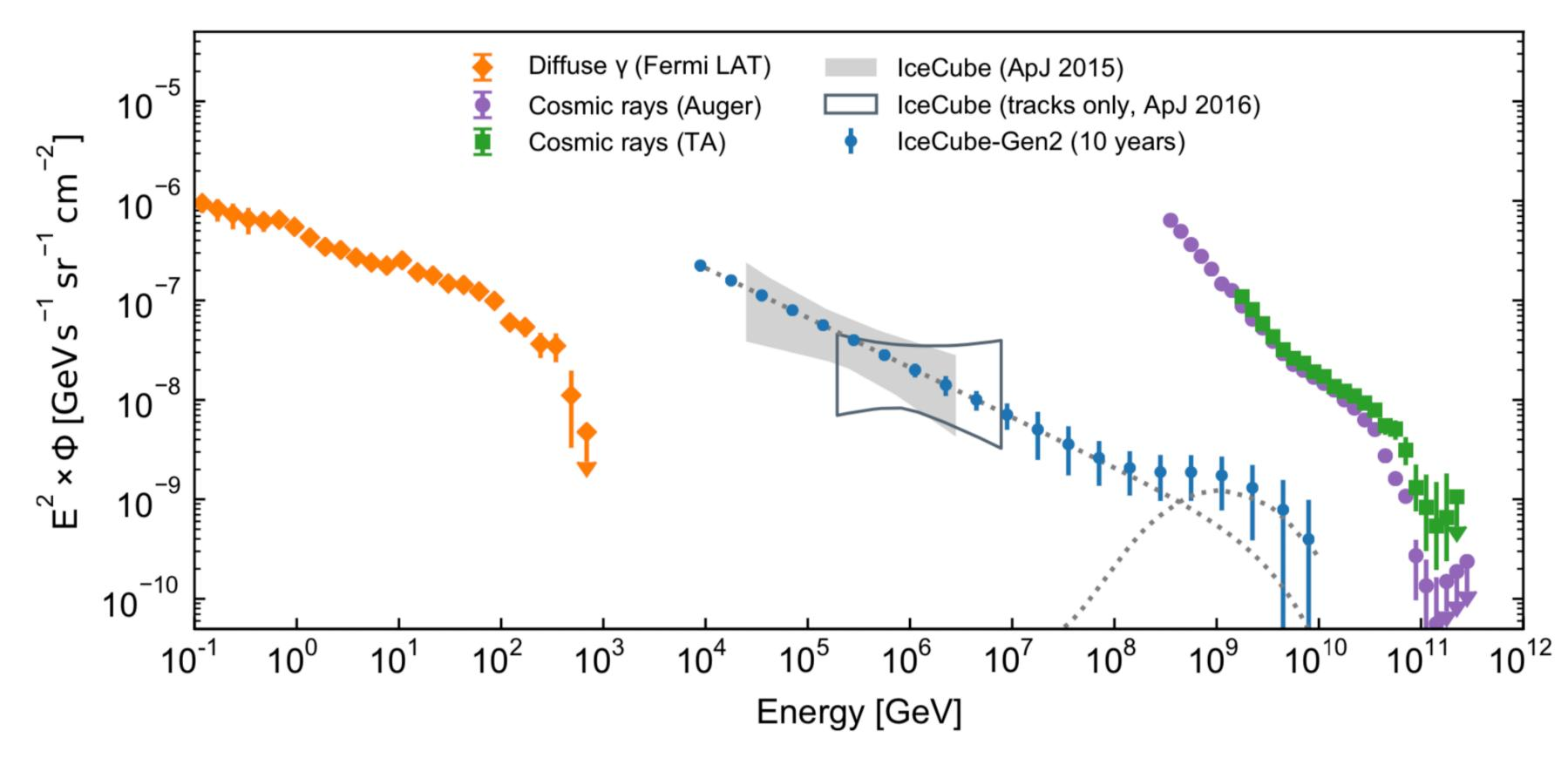
2.2 The energy spectrum and flavor composition of cosmic neutrinos





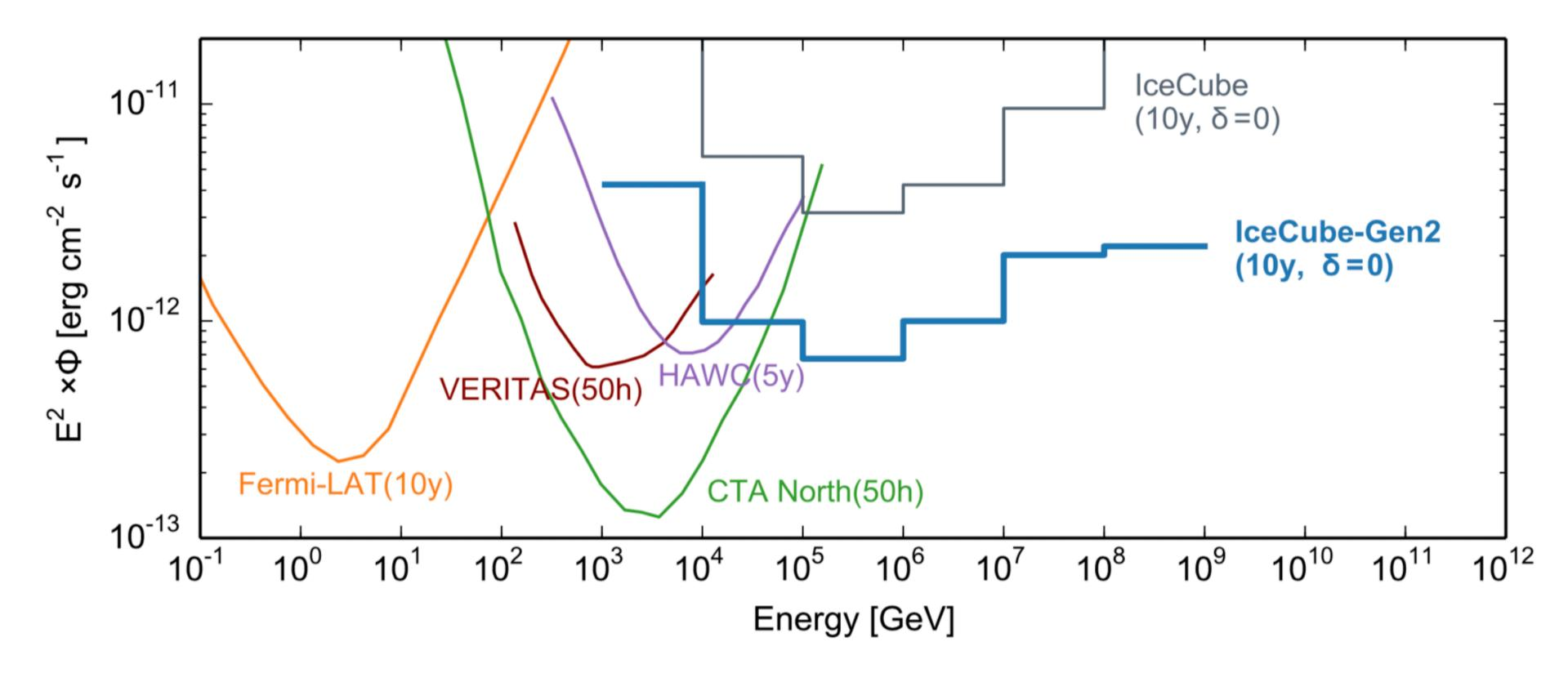


Diffuse neutrino spectrum



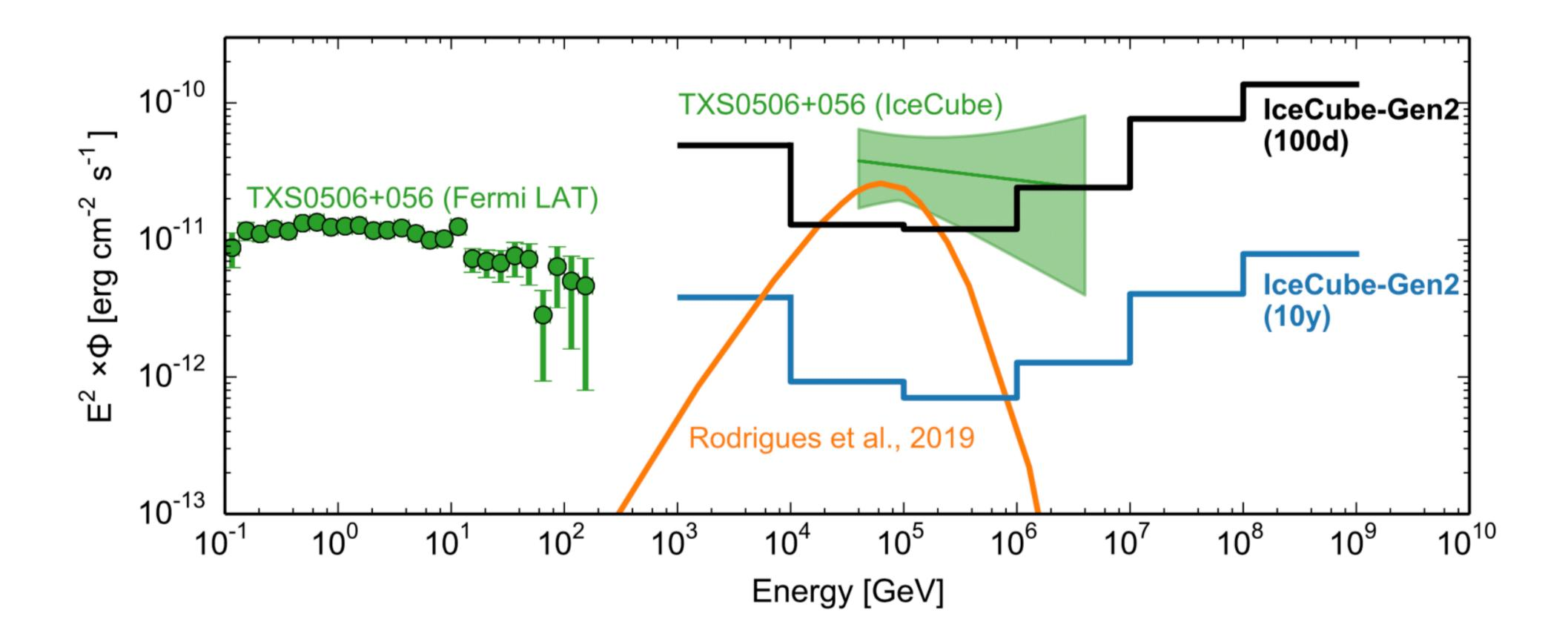
- Visualizing the energy and precision that IceCube-Gen2 can reach. ۲
- Optical + radio array •
- Astrophysical and cosmogenic contributions

Point sources - differential sensitivity



Comparison of the differential sensitivity to current and future gamma-ray • instruments

Multi-messenger astronomy: Blazars and AGN



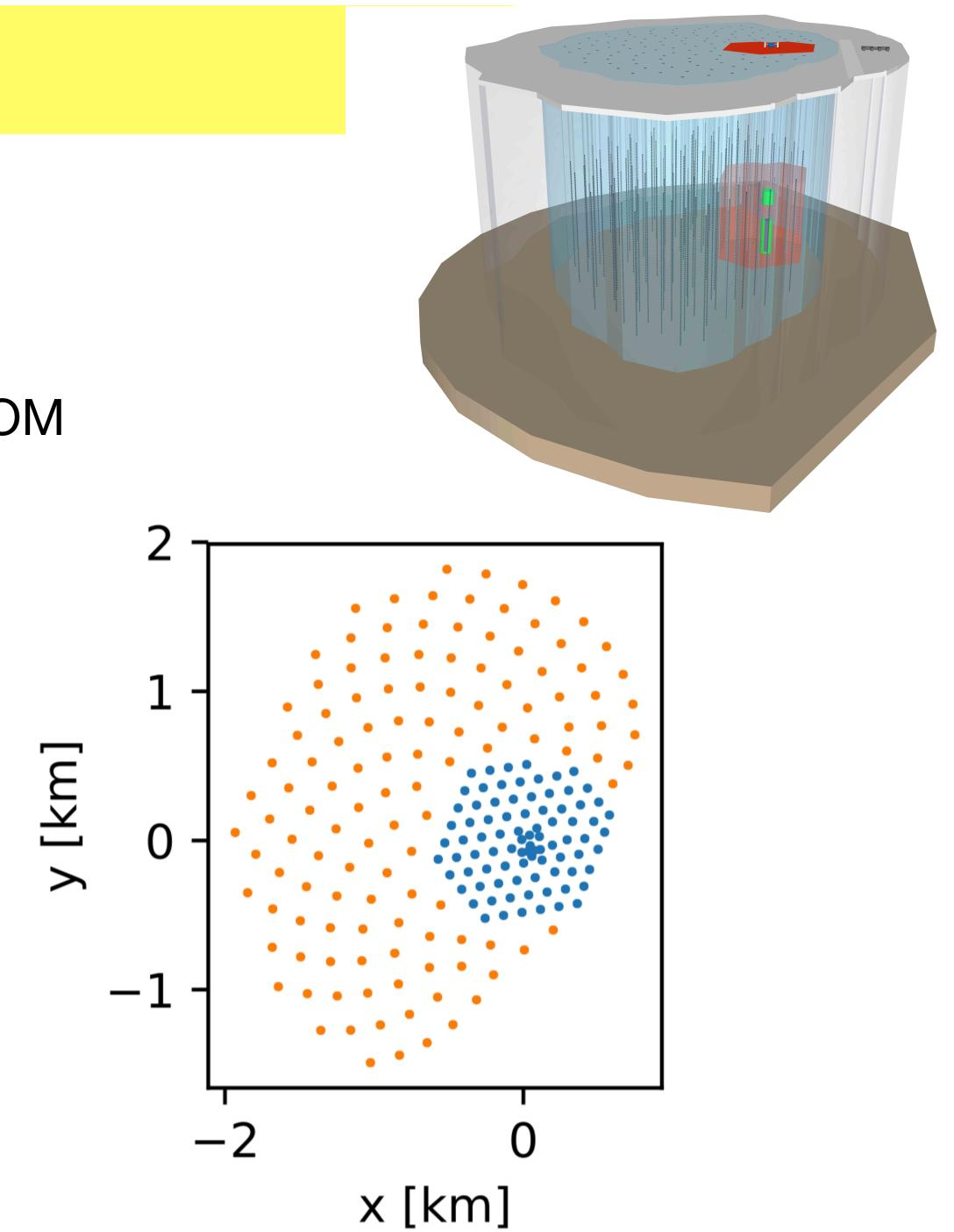
۲

What is Gen2's sensitivity relative to the signal observed for TXS 0506+056?

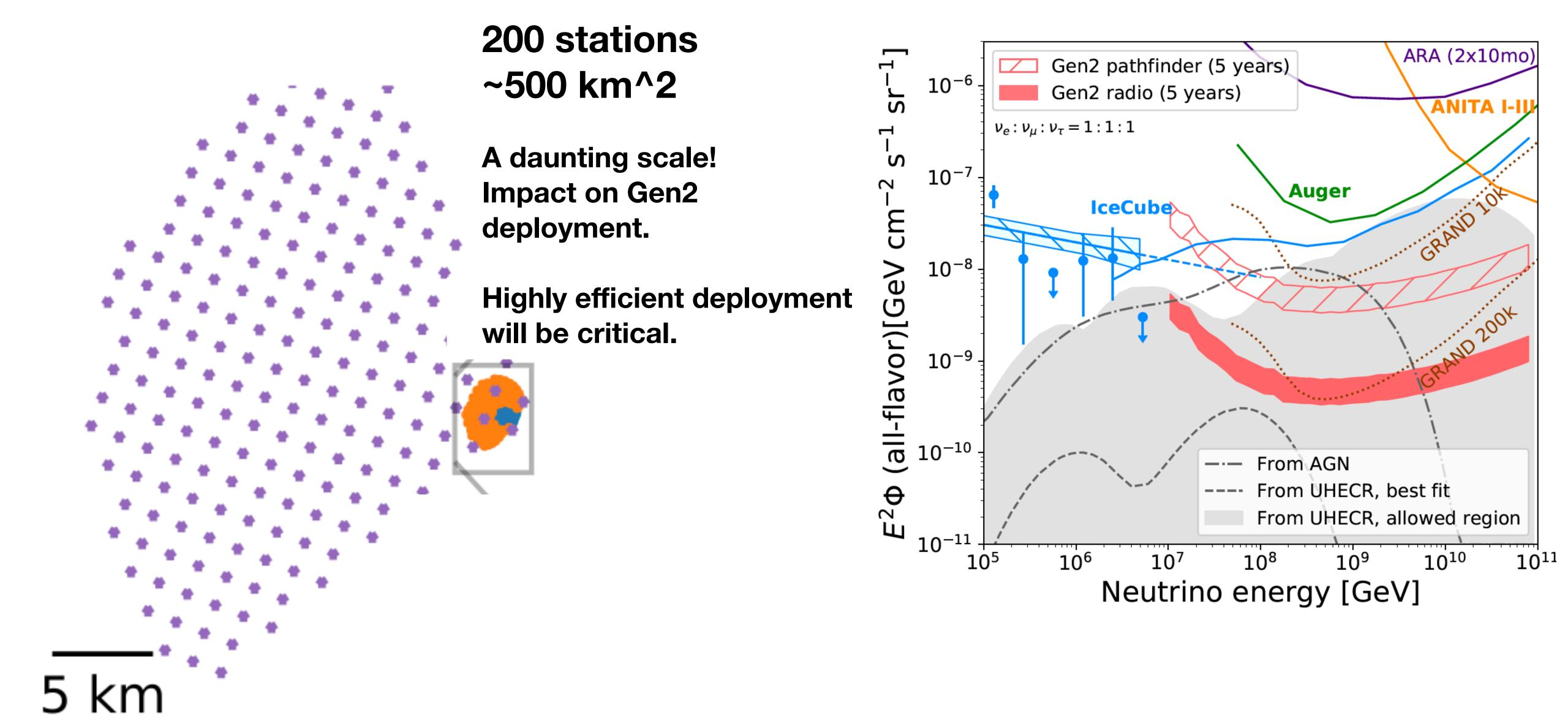
The Gen2 optical array

(unchanged)

- 120 strings x 80 DOMs
- DOMs ~ 3 x photodetection of IceCube DOM
- Vertical depth: 1360 m 2610 m
- "240 m" sunflower
- Instrumented volume: 7.9 km^3
- Surface area: ~6.5 km^2



The Gen2 Radio array



The Gen2 Radio array

There is a need for an R&D cycle before Gen2 MREFC.

Groups are developing plans for R&D, including a pathfinder array in Greenland.

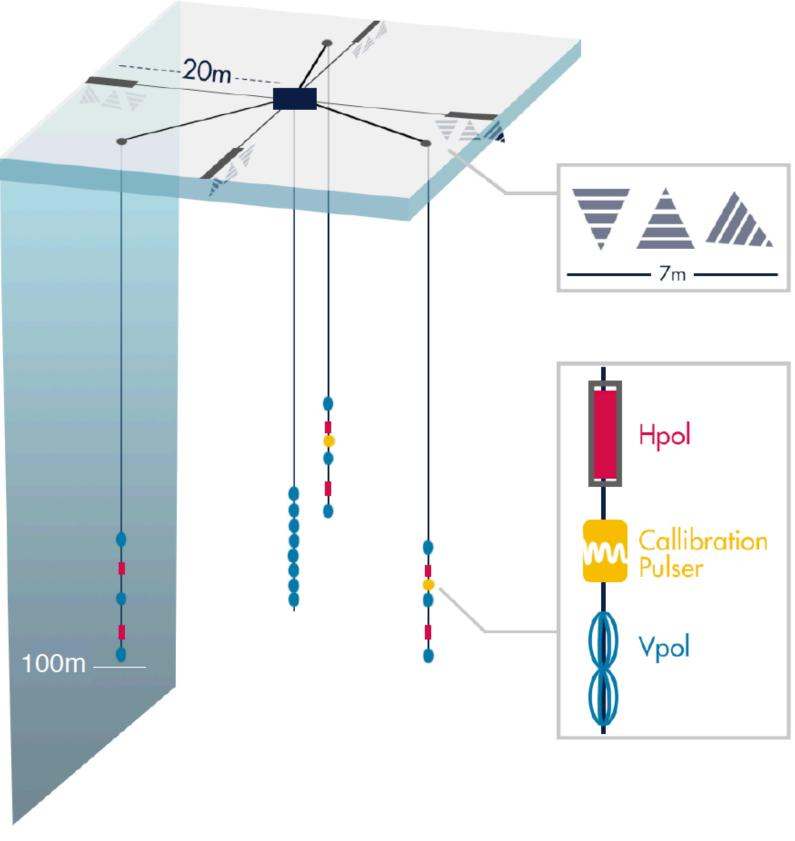
Lighter weight approach to station design, no cables, less power.

Some R&D effort planned for South Pole, inc. some effort taking advantage of ARA stations and Upgrade.

Developing a coherent R&D plan for radio detection aimed at Gen2

Station design:

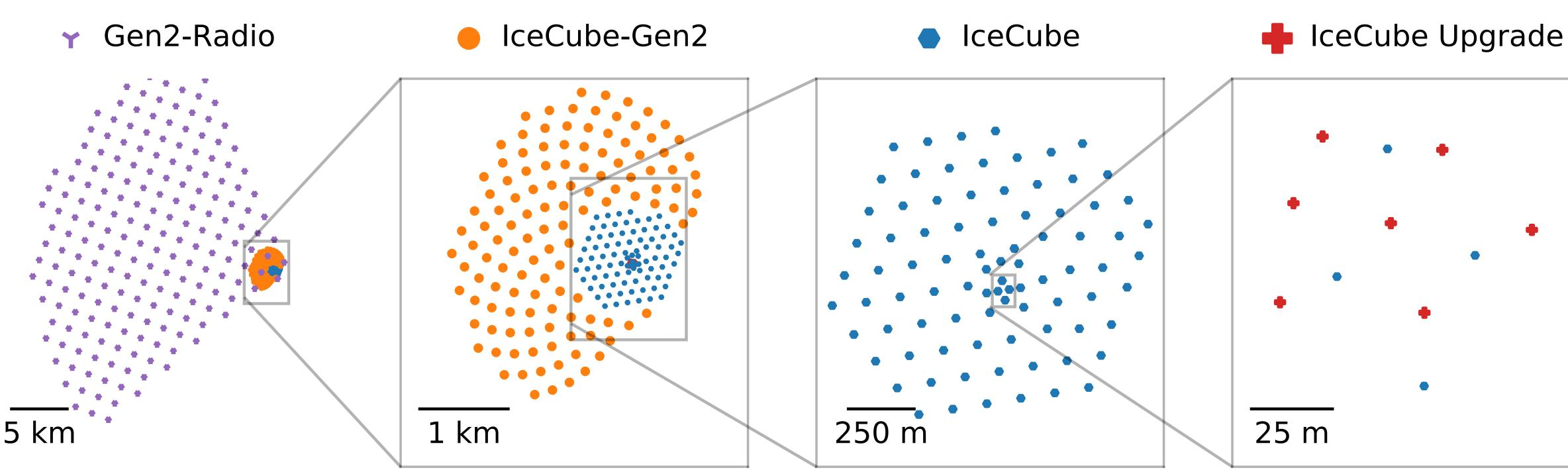
Development following ARA station 5, Further developed by RNO collaboration. 3 strings plus one phased array trigger, depth 100 m Surface component Autonomous



https://arxiv.org/abs/1907.12526

IceCube Gen2 - scope

IceCube and Gen2 on different scales reflecting different energies



few GeV




Sensor design R&D for improved performance

IceCube DOM



33 cm

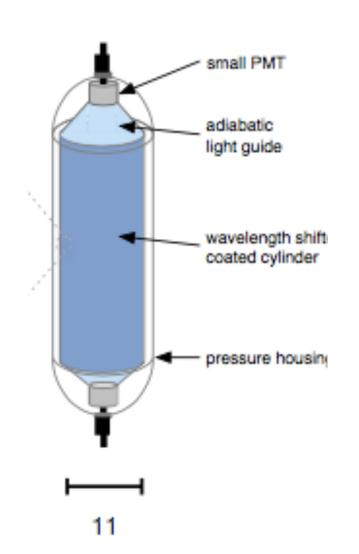


- Directional information
- More sensitive area per module
- Directional information
- More sensitive area per module
- Smaller geometry

MDOM and Degg are primary sensors for Upgrade. R&D for Gen2 for multi DOM and including other sensor concept.

Smaller diameter

WOM



rmation area per

- more sensitive area per \$
- Small diameter
- Lower noise rate



LOM

27 3

- Small diameter
- Directional info.
- More area per module

FOM



Gen2 - R&D

Optical sensors (previous slide)

- Power and communications architecture: take advantage of changing technology, possible transition to fibers, other ways to optimize communication
- Surface cables switch comms from copper to fiber. Considering deployment of a "field hub" at the top of the string on the ice. (technology partially established in scintillator project).
- Drill: eg develop design for mobility, more efficient power generators.
- Radio detection: advance design for Gen2 scale (low power, no wires, very minimal maintenance).

Developing schedule baseline for Gen2

YEAR	19	20	21	22	23	24	25	26	27	28	29	30	31	32	33	34
Upgrade																
Scintillators/Field Hubs			30%			60%										
Radio R&D	R&D in Greenland															
	some R&D at Pole															
GEN2																
White paper																
Preliminary design																
Evaluate Upgrade results																
Final design																
Transiton efforts																
MREFC funding (construction)																
							Buy	Build & sh	in							
On ice construction: Strings								Bullu & Sh								
									6	12	18	24	24	24	12	1.7/
On ice construction: Radio									10	30	30	40	40	40	10	120 200

Developing schedule baseline for Gen2

19	20	21	22	23	24	25	26	27	28	29	30	31	32	33	34
		200/			60%										
P					0078										
						A									
					and the second se		2.								
						-									
							Build & sh	ip							
								6	12	18	24	24	24	12	
								10	20	20	40	40	40	10	120
		R&D in G	R&D in Greenland some R&I 9	30%	30% R&D in Greenland Some R&D at Pole	30% 60% R&D in Greenland 60% some R&D at Pole 1 1 1 1	30% 60% R&D in Greenland	30% 60% Image: Control of the contr	30% 60% Image: Constraint of the second	30% 60%	30% 60% Image: Solution of the second o	30% 60% Image: Some R&D in Greenland Image: Some R&D at Pole Image: Some R&D at Pol	$ \begin{array}{c c c c c c c c c c c c c c c c c c c $	30% 60% Image: Source State S	30% 60% -

Transition period needs careful planning to enable a rapid and effective ramp-up of construction. There will be support needs.

Summary

Progress with definition of scope.

Gen2 scope now includes radio, coherent Gen2 oriented approach important Smooth path forward on Upgrade is important. White papers posted, longer version available soon. In parallel, ramp up R&D and planning for Gen2. Increasing coordination of effort.

The launch of a Gen2 MREFC by the end of 2023 or early 2024 is a real possibility. Watch address by NSF director France A. Córdova to the ICRC in Madison this summer,

https://www.youtube.com/watch?v=JhjHnv526fE

- where she notes the Upgrade and makes reference to plans for IceCube Generation 2:



Time: 1:04